

SITE MAP

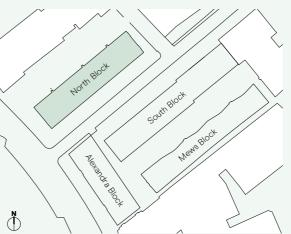


FLAT 7 (PLOT 5), 4 CASTLE LANE, SW1E 6BG





LOCATION PLAN



KEY

WD Washer Dryer

FF Fridge/Freezer

DW Dishwasher


W Wardrobe

MVHR Mechanical Ventilation Heat Recovery System

HIU Heat Interface Unit

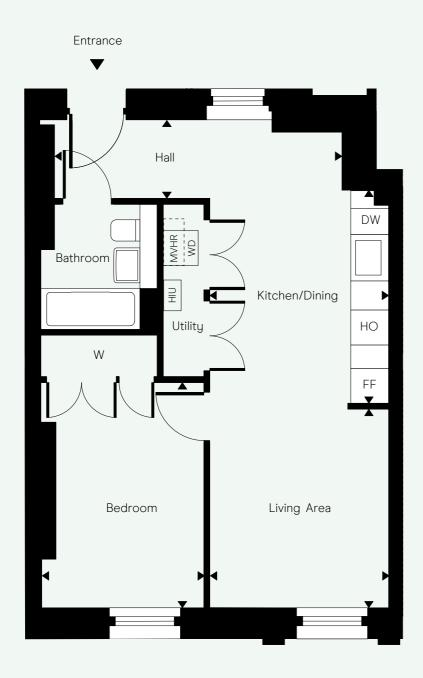
HO Hob & Oven

UPPER GROUND FLOOR BLOCK PLAN



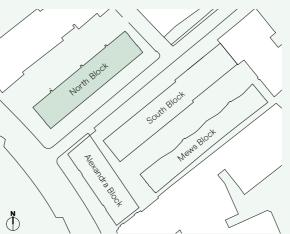
Room	Imperial	Metric
Living/Kitchen/Dining	18' 4" x 12' 9"	5.59m x 3.89m
Bedroom	12' 2" x 8' 9"	3.70m x 2.67m
Hall	10' 0" x 4' 5"	3.05m x 1.35m
Gross Internal Area	527 ft ²	49.0 m ²

FLAT 20 (PLOT 18), 4 CASTLE LANE, SW1E 6BG





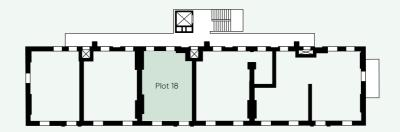
LOCATION PLAN



KEY

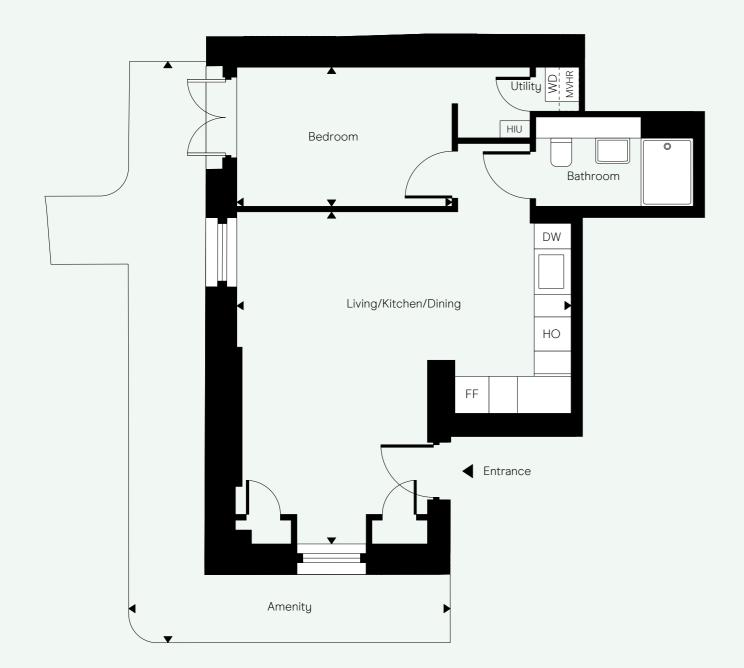
WD Washer Dryer FF Fridge/Freezer DW Dishwasher W Wardrobe MVHR Mechanical Ventilation Heat Recovery System HIU Heat Interface Unit HO Hob & Oven

SECOND FLOOR BLOCK PLAN



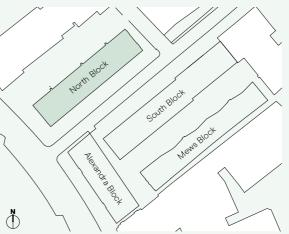
Room	Imperial	Metric
Living	10' 1" x 11' 2"	3.07m x 3.41m
Kitchen/Dining	10' 1" x 12' 0"	3.07m x 3.66m
Bedroom	9' 2" x 12' 9"	2.79m x 3.89m
Hall	16' 5" x 4' 5"	5.01m x 1.35m
Gross Internal Area	522 ft ²	48.5 m²

FLAT 1 (PLOT 24), 4 CASTLE LANE, SW1E 6BG





LOCATION PLAN



KEY

WD Washer Dryer

FF Fridge/Freezer

DW Dishwasher

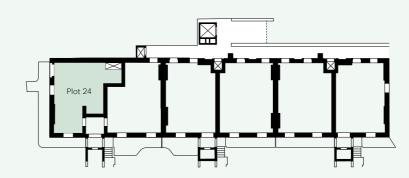
W Wardrobe

MVHR Mechanical Ventilation Heat Recovery System

HIU Heat Interface Unit

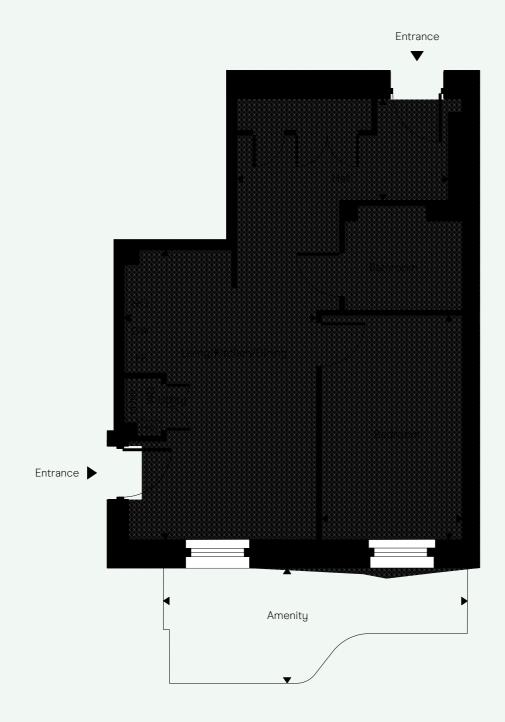
HO Hob & Oven

LOWER GROUND FLOOR BLOCK PLAN



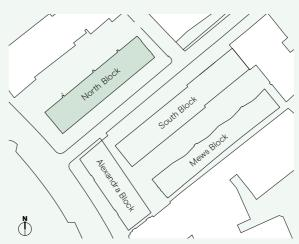
Room	Imperial	Metric
Living/Kitchen/Dining	19' 3" x 19' 2"	5.88m x 5.85m
Bedroom	12' 5" x 8' 0"	3.78m x 2.45m
Amenity	33' 7" × 18' 7"	10.24m x 5.66m
Gross Internal Area	517 ft ²	48.0 m ²

FLAT 2 (PLOT 25), 4 CASTLE LANE, SW1E 6BG






LOCATION PLAN



KEY

WD	Washer Dryer
FF	Fridge/Freezer
DW	Dishwasher
MVHR	Mechanical Ventilation Heat Recovery System
HIU	Heat Interface Unit
НО	Hob & Oven

LOWER GROUND FLOOR BLOCK PLAN



Room	Imperial	Metric
Living/Kitchen/Dining	18' 2" x 12' 0"	5.53m x 3.67m
Bedroom	14' 1" x 8' 10"	4.28m x 2.69m
Amenity	19' 0" x 7' 3"	5.80m x 2.20m
Gross Internal Area	517 ft ²	48.0 m ²

CASTLEANDVICTORIA.CO.UK

